Technical sheet :

## **MT 1840 ST5**



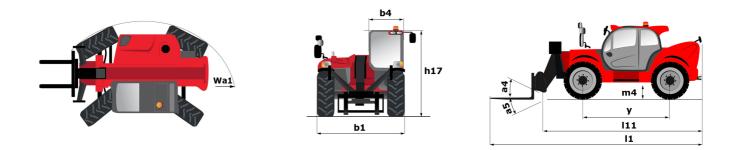


T 1840 ST 5	Created on	August 31	, 2025 at	7:36	AM UTC

		_	
Capacities	Metric		
Max. capacity	4000 kg		
Max. lifting height	17.55 m		
Maximum outreach	13.08 m		
Breakout force with bucket	7766 daN		
Weight and dimensions			
Overall length to carriage	l11 6.15 m		
Length to face of forks	l2 6.27 m		
Overall width	b1 2.36 m		
Overall height		2.45 m	
Wheelbase	y 3.07 m		
Ground clearance	m4 0.37 m		
Overall cab width	b4 0.89 m		
	a4 16 °		
Tilt-up angle			
Tilt-down angle	a5 110°		
External turning radius (over tyres)	Wa1 3.94 m		
Unladen weight (with forks)	11870 kg		
Overall weight	11870 kg		
Tires type	Inflatable		
Standard tires	Alliance 400/80 - 24 - 162		
Forks length / width / section	I / e / s 1200 mm x 125 mm x 45 n	nm	
Performances			
Lifting	16 s		
Lowering	12 s		
Extension	16 s		
Retraction	13 s		
Scoop	4 s		
Crowd	4 s		
Dump	4 s		
Engine			
Engine brand	Deutz		
Engine norm	Stage V		
	TCD 3.6		
Engine model			
Number of cylinders / Capacity of cylinders	4 - 3621 cm <sup>3</sup>		
I.C. Engine power rating - Power	100 Hp / 75 kW		
Max. torque / Engine rotation	410 Nm @ 1600 rpm		
Drawbar pull (Laden)	7850 daN		
Transmission			
Transmission type	Torque converter		
Number of gears (forward / reverse)	4 / 4		
Travel speed (laden)	25 km/h		
Max. travel speed	24.90 km/h		
Max. travel speed (may vary according to applicable regulations)	24.90 km/h		
Parking brake	Automatic parking brake	3	
Service brake	Oil-immersed multi-discs on front &	& rear axles	
Hydraulics			
Hydraulic pump type	Gear pump		
Hydraulic flow / Pressure	167 l/min-270 bar		
Tank capacities			
Engine oil	101		
Hydraulic oil	135		
Diesel Exhaust fluid (AdBlue® type)	22.60 1		
Fuel tank	140		
Noise and vibration	70.10		
Noise at driving position (LpA)	79 dB		
Noise to environment (LwA)	106 dB		
Vibration on hands/arms	< 2.50 m/s²		
Miscellaneous			
Steering wheels (front / rear)	2/2		
Drive wheels (front / rear)	2/2		
Cab certification	Cabin ROPS - FOPS level	2	
Controls	JSM		

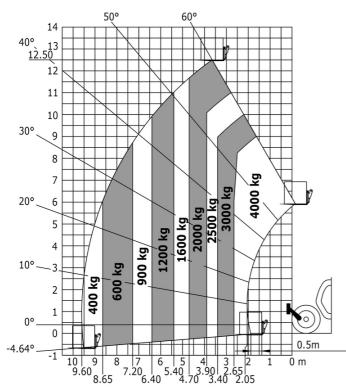
JSM

## MT 1840 ST5 - Dimensional drawing

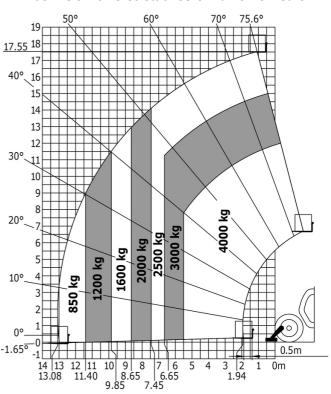


MT 1840 ST5 - Load chart

Machine on tires with forks - with levelling device Metric



Machine on lowered stabilisers with forks Metric





Head Office B.P. 249 - 430 rue de l'Aubinière 44150 Ancenis Cedex - France Tel: +33 (0)2 40 09 10 11 - Fax: +33 (0)2 40 09 10 97 www.manitou.com



This publication provides a description of the configuration versions and options for Manitou products, which may differ for equipment. The equipment presented in this brochure may be part of a series, as an option, or it may not be available, depending on the versions. Manitou reserves the right, at any time and without notice, to amend the specifications described and represented. The specifications provided do not bind the manufacturer. For more details, please contact your Manitou agent. This is not a contractually binding document. The presentation of the products is not contractually binding. List of specifications non-exhaustive. The logos as well as the visual identity of the company are owned by Manitou and cannot be used without authorisation. All rights reserved. The photos and diagrams contained in this brochure are only provided for consultation and information purposes.

MANITOU BF SA - Limited company with board of directors - Share capital: 39,668,399 euros - 857 802 508 RCS Nantes